## ENGAGE drawer face adapter

### **FEATURES**

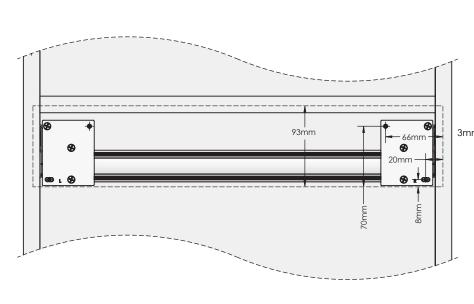
TAG BARDWARE

The Drawer Face Adapters allow for greater customization and finish of ENGAGE frames with the addtion of a drawer face


Add a drawer face with the help of Drawer Face Adapters to refresh the look of your closet and give it a boutique feel

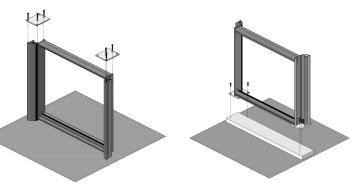
The adapters include all hardware needed to mount the panel to the adapter and frame





Using the drawer face adapter





**SPECS** 

**OPTIONS** 

### 300.6920.00.xx

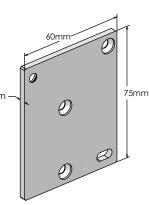
WH







# 300.6920.00.xx



\*Can not be installed on the pant rack.

DIMENSIONS

